Dressers & SOLITAIRE FURNITURE

SOLITAIRE FURNITURE FROM RAUMPLUS

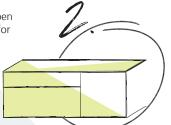
The term is not common, so we would like to start by explaining what solitaire furniture at raumplus means. A solitaire piece of furniture is a piece of furniture that stands alone and can be added to an existing piece of furniture or room solution. This can be, for example, a narrow chest of drawers in the hallway. It creates additional storage space for daily companions such as keys & co.



STIVARO FLEX

Hinge doors, drawers and open compartments are available for the front design.

☐ Stivaro Flex



STIVARO LIGRAN

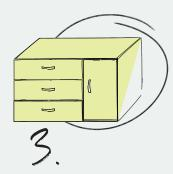
Characteristic features are the thin material and the precisely composed joint pattern, which is fully accentuated by the handleless fronts with push-toopen fittings.

☐ Stivaro Ligran

STIVARO ISLAND

With the Stivaro Island, 2 Stivaro Flex are placed against each other at the back and connected with a continuous top and sides.


☐ Stivaro Island



STIVARO FIX

The Stivaro Fix solitaire consists of 6 different prefabricated configurations. From a simple chest of drawers to a chest of drawers with a desk on top.

☐ Stivaro Fix

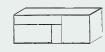


Mecklist DRESSERS & SOLITAIRE FURNITURE

Manning dimensions

STANDARD ELEMENT





- ☐ Stivaro Flex / Stivaro Ligran (Wallmounted)
- □□□ Height: 320 1280 mm (640 mm)
- □□□ Width: 500 –2700 mm (2400 mm)
- Depth: 280 600 mm (450 mm)

DRAWERS

- □ 1 □ 2
- □ 3

- ☐ Stivaro Island
- □□□ Min. (w × d): 800 × 800 mm
- □□□ Max. (w × d): 1800 × 1200 mm
- and Cabinet height: 780 mm (fix)

HINGED DOORS

- □ 1
- □ 2
- □ 3

SHELVES

- □ 1
- □ 2
- □ 3

SURFACES

- □ Decor
- ☐ Urban Structures
- ☐ Lacquered glass or Matelac®
- ☐ Mirror satin



The dealer in

Checklist completed? If you are unsure what is the best solution for you, talk to our partners in your region. Our specialist dealers will be happy to advise you.

More Informations: www.raumplus.de



STANDARD ELEMENT STIVARO FIX



- ☐ Configuration 1
- (h x w x d): 600 x 490 x 500mm
- ☐ Configuration 2
- (h x w x d): 600 x 490 x 500mm



- ☐ Configuration 3 (h x w x d): 600 x 490 x 500mm
- - ☐ Configuration 4 $(h \times w \times d)$: 1000 x 490 x 500mm



- ☐ Configuration 5
 - (h x w x d): 1000 x 800 x 500mm



- ☐ Configuration 6
- (h x w x d): 760 x 1200 x 500mmm